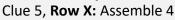
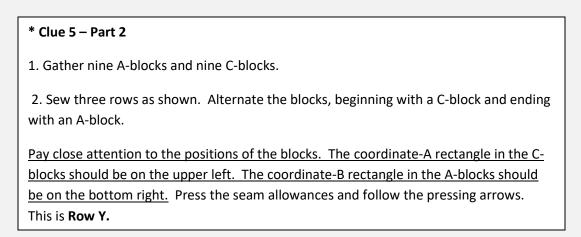
Clue 5 * Clue 5 - Part 1

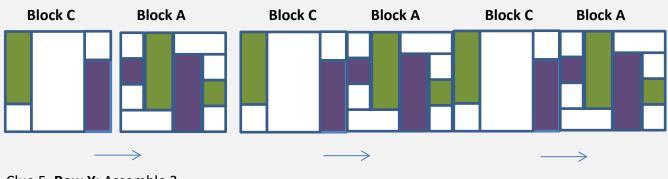
1. Gather the 12 B-blocks completed in clue 4 and twelve 8 $\frac{1}{2}$ x 8 $\frac{1}{2}$ feature squares.

2. Sew four rows with three B-blocks and three feature squares. Alternate the squares with the blocks, beginning with a feature square and ending with a B-block. Press the seam allowances and follow the pressing arrows. This is **Row X.**









Clue 5, Row Y: Assemble 3.

** This ends Clue #5 **