Clue 7 (Final clue)

Mystery Reveal - bring your top to the May Ice Cream Social (Bonus points: if you have your top quilted and finished)

Quilt Top Assembly

For Throw size quilt:

Assemble the quilt top using the following Blocks (each 12 ½" x 12 ½" unfinished):














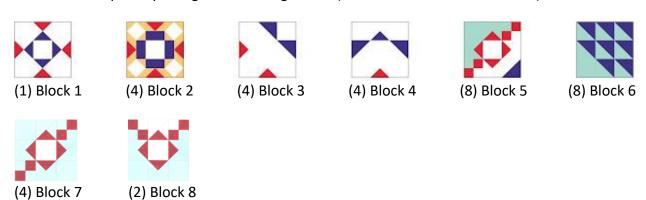
Arrange the blocks as shown below, rotating the blocks to match the following diagram. Sew blocks into rows then sew rows together, pressing all seams open. The quilt top should measure 60 % x 60 %".

6	5	4	5	6
5	3	2	3	5
4	2	1	2	4
5	3	2	3	5
6	5	4	5	6




For Twin size quilt:

Assemble the quilt top using the following Blocks (each 12 ½" x 12 ½" unfinished):



Arrange the blocks as shown below, rotating the blocks to match the following diagram. Sew blocks into rows then sew rows together, pressing all seams open. The quilt top should measure $60 \frac{1}{2}$ " x $84 \frac{1}{2}$ ".

7	6	8	6	7
6	5	4	5	6
5	3	2	ω	5
4	2	1	2	4
5	3	2	ω	5
6	5	4	5	6
7	6	8	6	7




For Queen size quilt:

(4) Block 8

(12) Block 7

Assemble the quilt top using the following Blocks (each 12 ½" x 12 ½" unfinished):



Arrange the blocks as shown below, rotating the blocks to match the following diagram. Sew blocks into rows then sew rows together, pressing all seams open. The quilt top should measure $84 \frac{1}{2}$ " x $84 \frac{1}{2}$ ".

